ZWAY HDMI- KVM

Appearance



KHU-0801

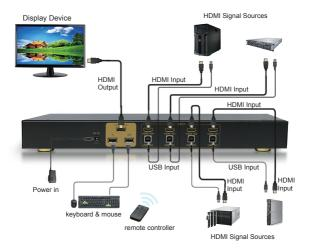


Feature

- No need to install any software, support control computer by hot key/ button/ remote controll.
- O USB port KVM switch.
- O LED light shows work status.
- Support add or remove units over plug and play without shut off the switch.
- O Apply to DVR, ect.

Connection Diagram

(Take KHU-0401 for example)



Use Manual

OMake sure all cables are properly connected before turning.

OPlease unplug when clean-up or long time no use.

Please use the product-specific power adapter and use in the range of the adapter marked.

©Working Temperature:1-40℃, Humidity: ≤85%

Maintenance instructions:

- O Do not put any heavy objects on the device, connect the device placed in secure places.
- O Do not block the ventilation holes, place the device in a dry and ventilated place.
- O Do not place the product in hot, cold, humid or dusty place used or stored.

Operation

- 1. Connect signal source , display device, keyboard and mouse correctly.
- 2. Switch method: directly switch by switch button or Hot Key.

Hot Key :

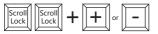
- 1.Double Click Scroll Lock into Control state, at the same time, the switch make two sounds "di...di..."
- 2.Input hot key order within 3 seconds.



automatic scanning

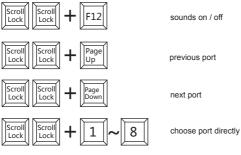
Note: default scan time is 6 seconds, users can adjust scan time according to

the demands. Methods:



adjust scan time

Increase or decrease time unit is 1 second for one time, support unlimited increase.



Note: number keys are small key pads. 4 ports switch is 1-4 keypad.



synchronous mode

Performance Parameter

Output Interface	HDMI Video port, USB keyboard mouse port		
Input Interface	4/8 way HDMI video port,4/8 way USB port		
Switch way	Button swich, hot key, remot control switch		
Keyboard mouse	USB port		
Automatic scanning interval	6 seconds (settable)		
Resolution	1920*1440 or 1080P		
Bandwidth	2.55GHZ		
Power	DC 9V		
Shell	Metal		
Size	430*118*45mm		
Net Weight	4port KVM 1.2KG 8port KVM 1.4KG		

Packing List

NO.	Name	Qty	Remark
1	HDMI port KVM switch	1PC	
2	Remote control	1PC	
3	Power adapter	1PC	
4	User manual	1PC	
5	Warranty card	1PC	
6	Rack	2PC	